LC4 Ceiling Loudspeaker Range

www.boschsecurity.com





- ► Innovative CosCone full range driver
- ► Excellent speech and music reproduction
- ▶ Unrivalled opening angle for all octave frequencies
- ▶ Paintable grille
- ► EN 54-24, UL2043, UL1480 certified

The LC4 Ceiling Loudspeaker Range can be used for a wide variety of ceiling environments. They provide excellent speech and music in indoor public address applications. New CosCone driver technology, used in this range, stands for delivering outstanding sound quality from a small sized unit. It ensures a wide and equal spread of all octave frequencies and eliminates high-frequency beaming. Fewer loudspeakers are needed to cover a given area, and the noticeable "fading" that can occur as a listener walks from one loudspeaker to another area is eliminated. The LC4-UCxxE ceiling loudspeaker is a light and compact unit with an unobtrusive, neutral designed front grille. The range offers a choice of three loudspeakers distinguished by input power of: 6 W, 12 W and 24 W with the same wide opening angle, ensuring a wide and equal spread of the important frequency octaves for speech intelligibility and music clarity. The LC4 range also includes a back-box and metal fire-dome.

Certifications and approvals

All Bosch loudspeakers are designed to withstand operating at their rated power for 100 hours in accordance with IEC 268-5 Power Handling Capacity

(PHC) standards. Bosch has also developed the Simulated Acoustical Feedback Exposure (SAFE) test to demonstrate that they can withstand two times their rated power for short durations. This ensures extra reliability under extreme conditions, leading to higher customer satisfaction, longer operating life, and much less chance of failure or performance deterioration.

The LC4 range has UL1480F certification listed for use in Fire Alarm and/or Emergency Communication Systems.

Safety	According to EN 60065
Water and dust protected *	According to EN 60529 IP 21
Emergency *	According to BS 5839 part 8 According to EN 54-24

* With LC4-CBB back-box or LC4-MFD fire-dome

Region	Certification
Europe	CE
	CPD
USA	UL

Installation/configuration notes

The LC4 range is very installation friendly. A cutting template is supplied with each unit, and the loudspeaker is secured in ceilings up to 50 mm (2 in) thick using two integral screw driven clamps. Connections are made using a screw terminal block on the frame, where each incoming and outgoing conductor of the same potential can be connected to a separate screw on a terminal block.

Power tapping on both 70 V and 100 V allows selection of full-power, half-power, quarter-power, eight-power radiation and 8 Ohm.

A selector at the front of the frame simplifies the required selection of the power setting.

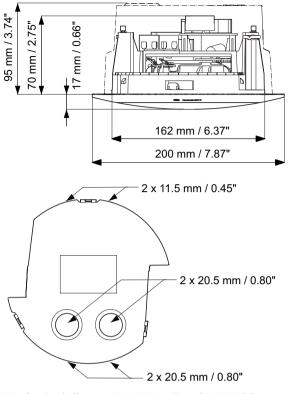
The loudspeaker grille, standard supplied, can be secured to the loudspeaker unit with a quick bayonet fitting after installation of the loudspeaker into the ceiling.

The optional back-box (LC4-CBB), protects the rear of the loudspeaker from dust, falling objects, makes the unit vermin proof and prevents sound traveling via the ceiling cavity to adjacent areas.

The back-box is assembled with the loudspeaker by means of a snap-in construction and has knock-out holes for two grommets (11.5 mm) and for two cable glands (20.5 mm) aside and on the top.

Ease of installation for individual loudspeaker and loudspeaker / fire-dome combinations. The metal fire-dome (LC4-MFD) mounting is fixed in the ceiling prior to the ceiling speaker mounting. The fire-dome is provided with a safety cord allowing the installer to temporarily hang the loudspeaker in the fire-dome, while connecting. Connections are made using an innovative ceramic screw terminal connector on top of the metal fire-dome with loop-through facility.

The loudspeaker has a provision also for adding a capacitor in case the loudspeaker is used in systems with DC supervision.



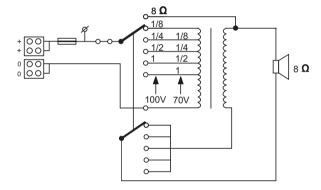
Mechanical diagram LC4-UCxxE and LC4-CBB



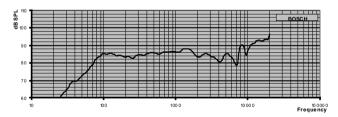
Rear view LC4-UCxxE including LC4-CBB



Rear view LC4-UCxxE including LC4-MFD, showing the ceramic connector



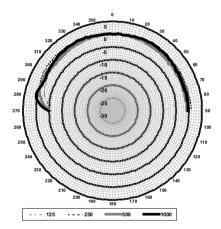
Circuit diagram LC4-UCxxE



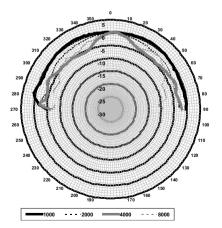
Frequency response LC4-UCxxE



LC4 ceiling loudspeaker range overview



LC4-UCxxE horizontal/vertical polar diagram (low frequency). Normalized at 0-degrees axis.



LC4-UCxxE horizontal/vertical polar diagram (low frequency). Normalized at 0-degrees axis.

Octave band sensitivity LC4-UC06E*

	-		
	Octave SPL 1W/1m	Total octave SPL 1W/1m	Total octave SPL Pmax/1m
125 Hz	85.9	-	-
250 Hz	83.5	-	-
500 Hz	86.1	-	-
1000 Hz	86.6	-	-
2000 Hz	89.4		
4000 Hz	90.1	-	-
8000 Hz	91.1	-	-
A-weighted	-	86.4	93.5
Lin-weighted	-	88.2	95.4

Octave band sensitivity LC4-UC12E*

	Octave SPL 1W/1m	Total octave SPL 1W/1m	Total octave SPL Pmax/1m
125 Hz	85.9	-	-
250 Hz	83.7	-	-
500 Hz	86.1	-	-
1000 Hz	86.8	-	-
2000 Hz	89.4		
4000 Hz	88.5	-	-
8000 Hz	90.5	-	-
A-weighted	-	85.9	95.1
Lin-weighted	-	88.0	97.4

Octave band sensitivity LC4-UC24E*

	Octave SPL 1W/1m	Total octave SPL 1W/1m	Total octave SPL Pmax/1m
125 Hz	86.3	-	-
250 Hz	83.3	-	-
500 Hz	86.0	-	-
1000 Hz	86.5	-	-
2000 Hz	88.9		
4000 Hz	88.3	-	-
8000 Hz	89.3	-	-
A-weighted	-	85.6	97.7
Lin-weighted	-	87.6	100.4

Octave band opening angles LC4-UCxxE*

	Horizontal	Vertical	
125 Hz	180	180	
250 Hz	180	180	
500 Hz	180	180	
1000 Hz	180	180	
2000 Hz	180	180	
4000 Hz	180	180	
8000 Hz	128	128	

Acoustical performance specified per octave (all measurements are done with a pink noise signal; the values are in dBSPL)

Parts included

Quantity	Components
1	LC4-UCxxE Ceiling Loudspeaker
1	Installation Instruction
1	Ceiling cut-out template

Technical specifications

Electrical *

	LC4-UC06E	LC4-UC12E	
Description	Ceiling loudspeaker		
Maximum power	9 W	18 W	
Rated power	6 W (6/3/1.5/0.75W)	12 W (12/6/3/1.5W)	
Sound pressure level at 6 W power / 1 W (1 kHz, 1 m)	95 dB / 87 dB (SPL)	98 dB / 87 dB (SPL)	
Opening angle at 1 kHz / 4kHz (-6 dB)	180° / 180°	180° / 180°	
Effective frequency range (-10 dB)	65 Hz to 20 kHz	65 Hz to 20 kHz	
Rated voltage	6.93/70/100V	9.8/70/100V	
Rated impedance	8 / 835 / 1667 Ohm	8/418/833 Ohm	
Electrical connection	4-way screw t	erminal block	
Acceptable wire gauge	0.5 – 3 mm ²		
	LC4-UC24E		
Description	Ceiling loudspeaker		
Maximum power	36 W		
Rated power	24 W (24/12/6/3 W)		

Sound pressure level at 6 W power / 1 W (1 kHz, 1 m)	101 dB / 87 dB (SPL)
Opening angle at 1 kHz / 4kHz (-6 dB)	180°/180°
Effective frequency range (-10 dB)	65 Hz to 20 kHz
Rated voltage	13.9 / 70 / 100 V
Rated impedance	8 / 208 / 417 Ohm
Electrical connection	4-way screw terminal block
Acceptable wire gauge	0.5 – 3 mm ²

^{*} Technical performance according to IEC 60268-5

Mechanical

	LC4-UC06E	LC4-UC12	2E	LC4-UC24E
Description	Ce	iling Loudsp	eaker	
Diameter	20	200 mm (7.87 in)		
Mounting cut-out	10	6.3 mm	8 in)	
Min./Max. ceiling thickness	5 to 50	mm (0.19 t	to 1.97	'in)
Maximum depth	7	0 mm (2.75	ō in)	
Material (Loudspeaker unit)		ABS (V 0))	
Material (front grille)	Steel mesh with ABS (V 0) rim			
Weight	800 g (1.77 lb)	840 g (1.86 lb)		990 g (2.18 lb)
Color (loudspeaker unit)	Black (RAL 9011)			
Color (front grille)	White (RAL 9003)			
	LC4-CBB LC4-MFD		D	
Description	Back-Box	M	Metal Fire-dome	
Diameter	160 mm (6.29 in) 197 / 175 mm (7.75 6.88 in)			
Maximum depth	78 mm (3.07 in)		156 mm (6.14 in)	
Mounting cut-out	n.a. 178		178 mm (7.00 in)	
Min./Max. ceiling thickness	n.a. 5 to 50 mm (0.19 to 1.97 in)		mm (0.19 to	
Material	ABS (V 0)		Steel	
Weight	160 g (0.35 lb)	99	998 g (2.20 lb)	
Color	Black (RAL 3000 (RAL 9011)		ed (RAL 3000)	

Environmental

Operating temperature	-25 °C to +55 °C (-13 °F to +131 °F)
Storage temperature	-40 °C to +70 °C (-40 °F to +158 °F)
Relative humidity	<95%



Bosch Security Systems BV
Torenallee 49, 5617BA Eindhoven, The Netherlands
10
1438-CPD-0321

EN 54-24:2008

Loudspeaker for voice alarm systems for fire detection and fire alarm systems for buildings

Ceiling loudspeaker 6 W, 12 W, 24 W and accessories LC4-UC06E, LC4-UC12E, LC4-UC24E, LC4-CBB, LC4-MFD Type A

Ordering information

LC4-UC06E Ceiling Loudspeaker 6 W

Ceiling loudspeaker 6 W, wide-opening angle for all octave frequencies, separate ABS grille with metal grille, two screw-driven clamp ceiling mounting, EN54-24 certified, white RAL 9003.

Order number LC4-UC06E

LC4-UC12E Ceiling Loudspeaker 12 W

Ceiling loudspeaker 12 W, wide-opening angle for all octave frequencies, separate ABS grille with metal grille, two screw-driven clamp ceiling mounting, EN54-24 certified, white RAL 9003.

Order number LC4-UC12E

LC4-UC24E Ceiling Loudspeaker 24 W

Ceiling loudspeaker 24 W, wide-opening angle for all octave frequencies, separate ABS grille with metal grille, two screw-driven clamp ceiling mounting, EN54-24 certified, white RAL 9003.

Order number LC4-UC24E

Accessories

LC4-CBB Back-box

Back box for mounting onto the LC4 loudspeaker, protects the rear of the loudspeaker from dust and dripping water, makes the unit vermin proof, and prevents sound traveling via the ceiling cavity to adjacent areas, EN 54-24 certified, black RAL 9011. Order number **LC4-CBB**

LC4-MFD Metal Fire-dome

Metal fire dome for use with LC4 ceiling loudspeakers, includes ceramic terminal connector with cable loopthrough facility, EN54-24 certified, flame red RAL 3000.

Order number LC4-MFD

Represented by:

Americas:

Bosch Security Systems, Inc. 12000 Portland Avenue South Burnsville MN 55337, USA Phone: +1-800-392-3497 Fax: +1-800-955-6831 audiosupport@us.bosch.com www.boschsecurity.com

Europe, Middle East, Africa:

Bosch Security Systems B.V. P.O. Box 80002 5617 BA Eindhoven, The Netherlands Phone: + 31 40 2577 284 Fax: +31 40 2577 330 emea.securitysystems@bosch.com www.boschsecurity.com

Asia-Pacific:

Robert Bosch (SEA) Pte Ltd, Security Systems 11 Bishan Street 21 Singapore 573943
Phone: +65 6571 2808
Fax: +65 6571 2699
apr.securitysystems@bosch.com www.boschsecurity.asia

China:

Bosch (Shanghai) Security Systems Ltd. 201 Building, No. 333 Fuquan Road North IBP North IBP Changning District, Shanghai 200335 China Phone +86 21 22181111 Fax: +86 21 22182398 www.boschsecurity.com.cn

America Latina:

America Latina:
Robert Bosch Ltda Security Systems Division
Via Anhanguera, Km 98
CEP 13065-900
Campinas, Sao Paulo, Brazil
Phone: +55 19 2103 2860
Fax: +55 19 2103 2862
latam.boschsecurity@bosch.com www.boschsecurity.com