

PLENA matrix Digital Sound System CONTROL FLEXIBILITY PERFORMANCE

Bosch Communications Systems

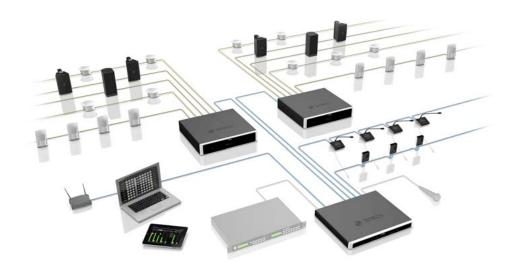


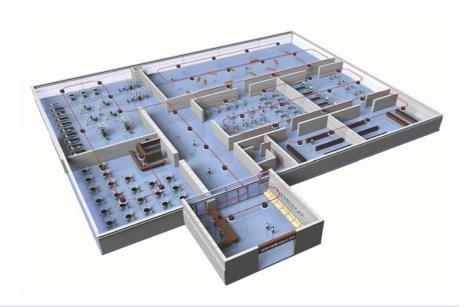
PLENA matrix

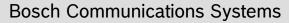
Table of contents:

Page Topic

- O3-06 Introduction to PLENA matrix
- → 07-09 PLM-8M8 DSP Matrix Mixer
- → 10-12 PLM-x2x DSP Power Amplifiers
- → 13-16 Unique Selling Features
- → 17-20 Auto Standby in Detail
- 21-22 PLM-8CS Call Station, Override, Emergency Tones
- 23-27 Three Levels of User Control
- 28-28 PLENA matrix System Flexibility
- → 29-40 System Setup Examples
- → 41-41 Summary: Features and Benefits
- → 42-42 More Information/Contact Details









The **PLENA matrix** offers:

- → A high-performance system for foreground/ BGM/Public Address/Paging applications
- → System flexibility:
 - DSP Matrix + DSP Amps for large installs
 - Call Stations for paging capability
 - DSP Amps (stand alone) for small installs
 - Control via PC GUI, iOS App, Wall Control Panels
- Suitable for almost any music and speech distribution applications with up to 8 zones
- Excellent audio quality
- Powerful DSP to give the installer the required tools
- Hardware and GUI features that make installation quick and easy
- Quality and reliability







Sample applications include:

- → Hotels/Motels
- Bars
- → Pubs
- → Restaurants
- Small shopping malls
- Recreational centres
- → Fitness centres/Gyms
- Offices buildings
- Meeting rooms
- → Boardrooms
- Museums
- Government buildings
- Education facilities
- Houses of worship
- Regional airports

- Theatre call systems
- Stadiums Back of house
- → Cafes
- Beer gardens
- Small theme parks
- Community halls
- Conference venues
- Multi-purpose halls
- Sports clubs
- → Small live band venues
- Soundscapes
- Ice skating rinks
- Department stores
- Fashion outlets
- → Etc...



















Ideal for use with EV, Dynacord and Bosch Speakers

- The EVID range, ZX1i speakers and EVU are excellent products for BGM music systems
- → They are commonly installed in venues that are between 2-8 zones, and provide excellent audio quality for the price point
- Other high-performance speakers from the EV, Dynacord and Bosch stables are available to suite a wide range of applications including foreground music











The **PLENA matrix** family

- → The PLENA matrix family includes:
 - PLM-8M8 DSP Matrix Mixer/Processor
 - PLM-4P125 4 x 125 W DSP Power Amplifier
 - PLM-4P220 4 x 220 W DSP Power Amplifier
 - PLM-8CS 8-Zone Call Station
 - PLM-WCP Wall Control Panel

and

 BlueLine Gen2 Motion Detectors for Auto Standby

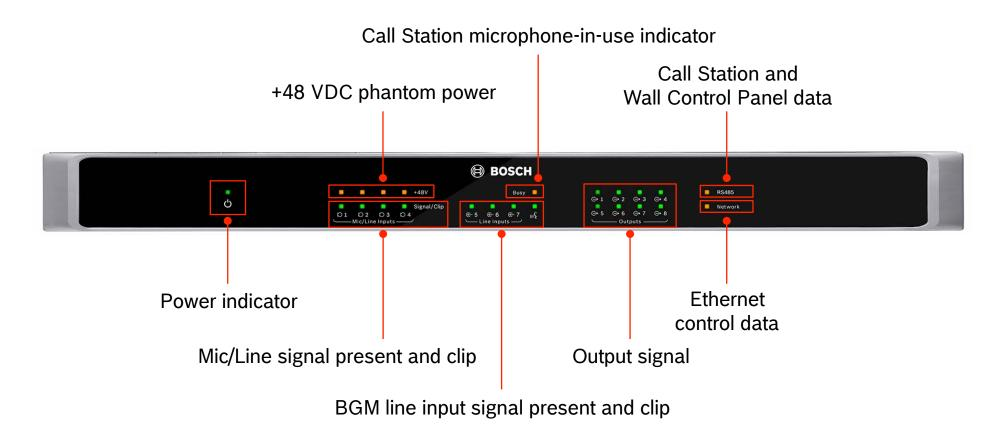




PLENA matrix – DSP Matrix Mixer

PLM-8M8 8-Zone DSP Matrix Mixer

Front panel (no front panel controls)

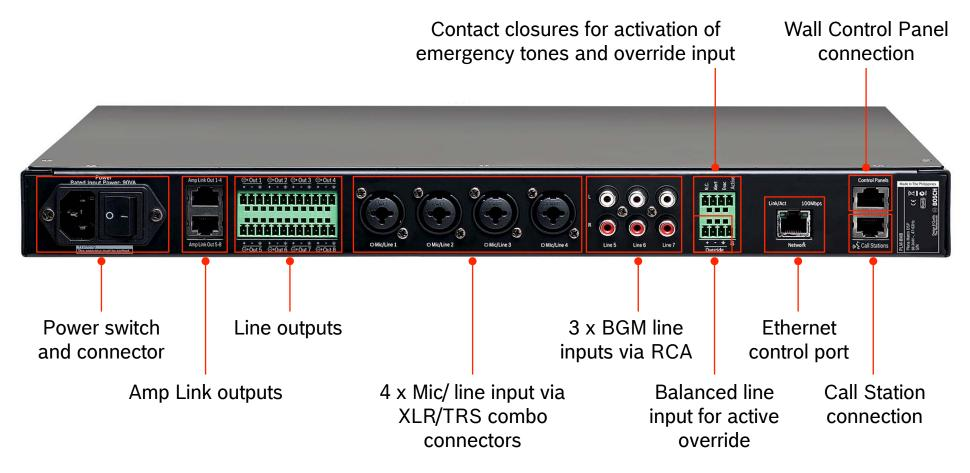




PLENA matrix – DSP Matrix Mixer

PLM-8M8 8-Zone DSP Matrix Mixer

Rear panel layout





PLENA matrix – DSP Matrix Mixer

DSP Matrix Mixer features

User features:

- Independent zone selection x 8
- → Input metering (PFL)
- → Independent mixing of 4 x mic/line inputs per zone
- → Independent 3 x BGM source selection per zone
- Paging level control per zone
- Mute (all inputs and outputs)

Configuration features:

- Input gain, HPF, +48 V
- → Input PEQ (5 filters mic/line)
- Dynamic range compression/limiting
- Crossover (HPF, LPF, up to 8th order)
- → Output PEQ (8 filters per output)
- → Dynamic Bass Enhancement on/off
- Output delay (120 ms)
- → Output level control with phase inversion
- Call Station setup and configurations
- Ducking setup, override and tones setup
- Security and user access control setup
- Auto Standby mode setup









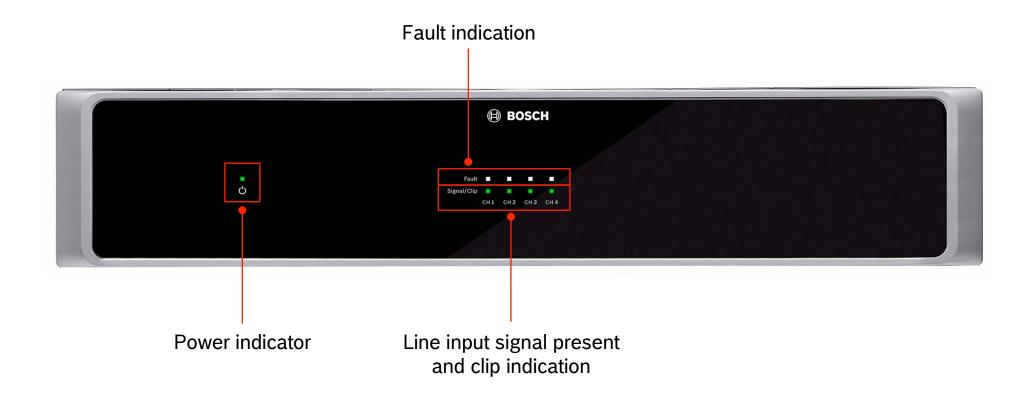




PLENA matrix – DSP Power Amplifiers

PLM-4Px2x – DSP Power Amplifiers

Front panel layout (no front panel controls)







PLENA matrix – DSP Power Amplifiers

PLM-4P125 or PLM-4P220 DSP Power Amplifiers

Rear panel layout

4 x line inputs via XLR/TRS combo or Euro-Phoenix connection





Invented for life

PLENA matrix – DSP Power Amplifiers

DSP Amplifier features:

- → 125 W or 220 W option
- Class D technology
- → DSP feature set
- \rightarrow Separate dedicated 4 Ω / 8 Ω/ 70 V/ 100 V on each output
- → Bridgeable outputs (1-2 / 3-4)
- Loop out via the unused analog input connectors
- Power ratings are consistent across all impedances
- Standby / Auto Standby Mode









Unique system features Amp Link

- → Amp Link is a connection between the PLM-8M8 and the PLM-4Px2x amplifiers
- → This connection replaces the need to connect the units via the Euroblock/Phoenix connectors
- → High quality STP CAT5 cable is recommended
- Maximum recommended cable distance is 5 m
- If further distances are required Euroblock balance line connections are recommended
- → CAT5 cable is also used to power and daisy chain call stations and wall control panels
- Standard connections reduce installation time and offer cost savings as well as providing a reliable, quality connection







Unique amplifier features

Inbuilt Input Mixer

- Allows mixing of the 4 inputs to differer power amplifier channels
- Allows the amplifier to be installed star alone as an advanced and powerful mixer amp
- Input controls:
 - Trim
 - 7 filters (PEQ, HPF, LPF, Shelf)
 - Compressor/Limiter
- → Output controls:
 - 120 ms delay per channel





Unique amplifier features

Bass Enhance

- Dynamic low frequency enhancement for when areas are not running to nominal SPL
- Ensures that even at low SPL the system delivers excellent sound quality



 Automatically reduces to previous levels when nominal SPL is restored







Unique amplifier features

Auto Standby mode

- Switches the amplifiers into standby when zones are not in use
- Reduces duty cycle on the power supply
- Halves lifetime running costs
- Reduces the environmental impact
- Doubles product lifetime











PLENA matrix - Auto Standby in Detail

How does Auto Standby work?

- → The amplifiers connect to Bosch motion detectors to sense movement within the zones
- If no movement is present the amplifier goes into a standby (low power) mode
- When someone enters the zone the amplifier 'wakes up' and restores previous settings
- The amplifiers provide 12 V power to run the sensors
- → The system GUI Interface allows to set delays from 1 minute to 4 hours



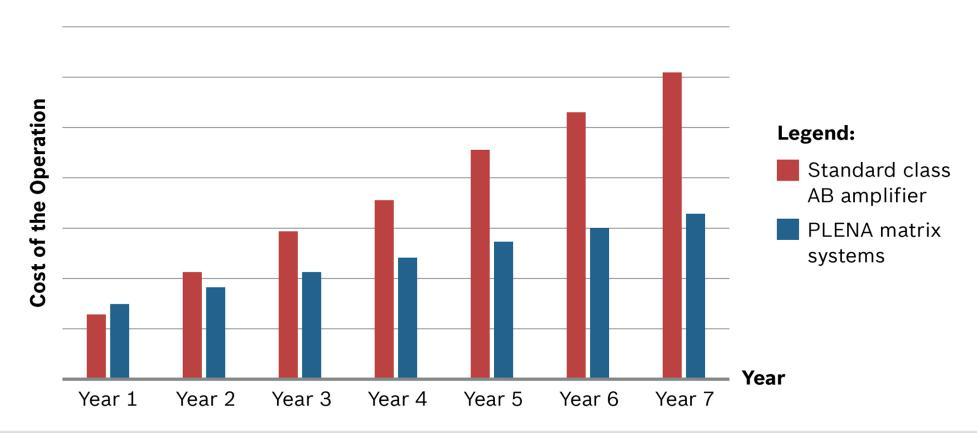




PLENA matrix – Auto Standby in Detail

Running costs of amplifiers

The Auto-Standby feature of PLENA matrix can help a venue save up to 80% of its operational cost, as compared to a standard class AB amplifier. The savings achieved is equivalent to the annual cost of operating an entire amplifier.





PLENA matrix - Auto Standby in Detail

Other ways to activate Standby (no detectors)

- The Standby mode can be triggered via;
 - A simple contact closure (either NC or NO), for example daily timers and building management systems
 - Ethernet open interface command, for example AMX, Crestron and similar
 - By the PLENA matrix software interface







AMX and CRESTRON logos are registered trademarks of AMX and CRESTRON



PLENA matrix – Auto Standby in Detail

Why is Auto Standby important?

- → 92% of venues that do not have AV staff, keep power amplifiers on 24hr a day 365 days a year
 - Venue staff are not familiar with the equipment
 - Venue staff have no access to the equipment
 - Venue staff are afraid to operate the equipment
 - It is too much hassle to turn the amps on and off every day
- Reduction in running costs, increase of product life, and being kinder to the environment are important purchase considerations









PLENA matrix – Call Station

Paging with: PLM-8CS Call Station

Powered over CAT5 cable from PLM-8M8 Paper label inserts Top View Mechanical Capacitive touch PTT button **buttons** Perspective view



PLENA matrix - Override & Emergency Tones

Override and Emergency Tones

- → Suitable for Australian occupant warning systems.
- The tones for "EVAC" and "Alert" are activated by contact closures on the rear panel of only the PLM-8M8 DSP Matrix.
- → The override is designed for use with a fireman's mic or other recorded announcement system that can close a contact trigger.
- → The Override input is a balance input that is the highest priority in the unit. It will override all other inputs, announcements and tones to all zones globally.
- → The Override balanced line input is activated by the contact closure labeled "Active".







3 levels of user control

- → Basic Everyday User Wall Control Panel
 - For the user that only needs to adjust the volume or source in any one specific zone or area. For example, an instructor in a gym class.
- → Intermediate PC GUI and iOS App
 - For users like a venue manager who needs control over volume, source and the ability to mix inputs into different zones using the PC GUI, or the wireless touch screen option on an iPad or iPhone.
 - The features available on the interface screen can be tailored to the needs of the user by an administrator.
- → Advanced PC GUI Administrator
 - For installers/integrators and system administrators who require access to all the features that the system offers including speaker processing.



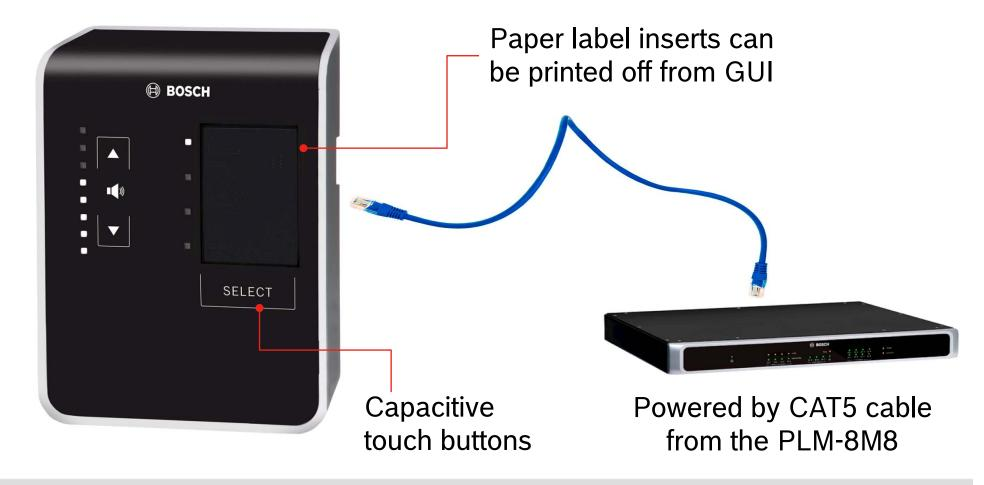






Level 1: Basic Users

PLM-WCP Wall Control Panel







Level 2: Intermediate Users

Windows PC GUI (User page)

- The ability to select a Zone and adjust any input within that zone
- Designed for the end user intuitive interface
- → Real-time adjustments
- Live metering input
- Select input source
- Adjust volume levels
- Mute input
- Mute zone





Level 2: Intermediate Users

iOS App: iPad, iPhone

- iPad app has the same features as PC
 GUI software (user interface)
- Wireless control over individual or multiple zones
- Ideal for quick mobile system checks
- Customized user access levels
- When used in a fixed application (for example wall mounted) an iPad can also function as a BGM source unit





Level 3: Advanced Users

Full-featured GUI software for the audio professional

- Provides the integrator and system admin with all the DSP configuration blocks
- Vast palette of tools to optimise every installation
- Password protection to lock out 'enthusiastic helpers'



- Intuitive workflow for faster and easier system setup
- Familiar look and feel for audio installers/integrators
- → Scene memory/library



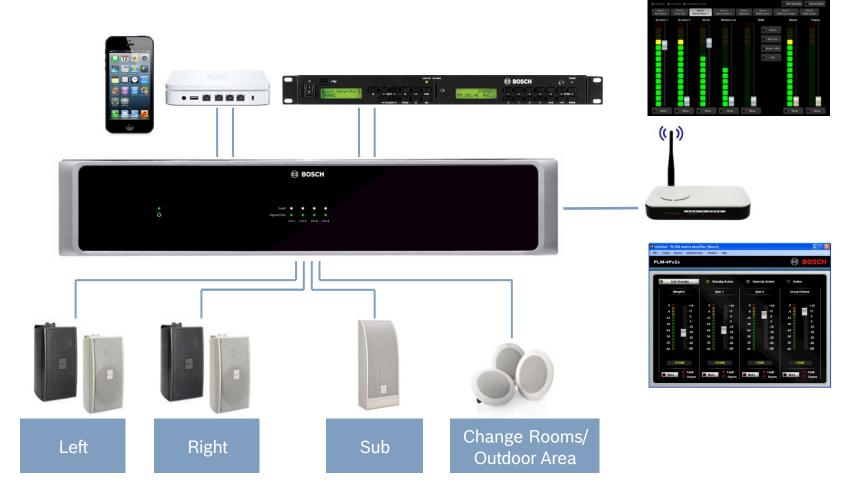
PLENA matrix – System Flexibility

PLENA matrix system flexibility

- Suitable for just about any small to medium venue requiring up to 8-zones of sound distribution.
- → Large venues can utilise multiple PLENA matrix systems (for example 2 x 8-zone systems).
- → The ability to use the Power Amplifiers (with a built-in DSP Mixer on their own) allows very cost efficient installs in smaller venues
- The system allows adding on of components depending on the requirements.
- Existing sound and paging components may be compatible with the PLENA matrix system to safeguard past investments.
- → The following pages show examples of PLENA matrix application schematics. Please note that each real application is bound to be unique and may require some level of customisation.

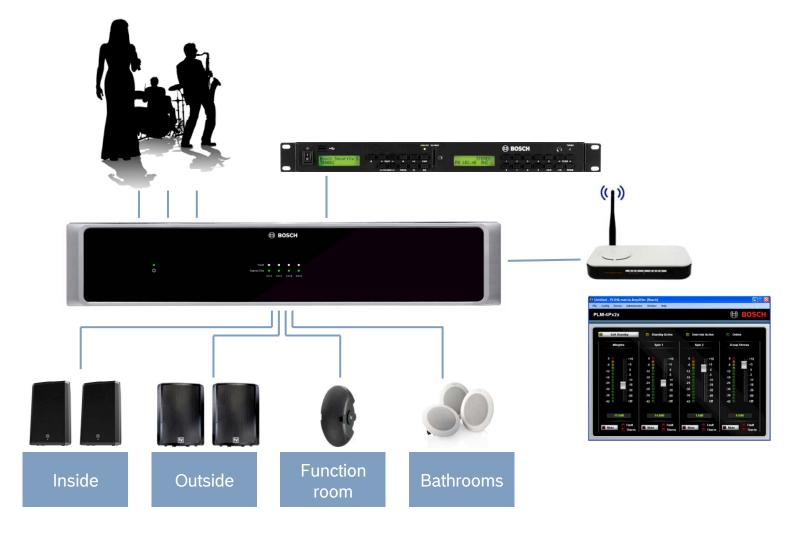


Small Retail / Cafe BGM



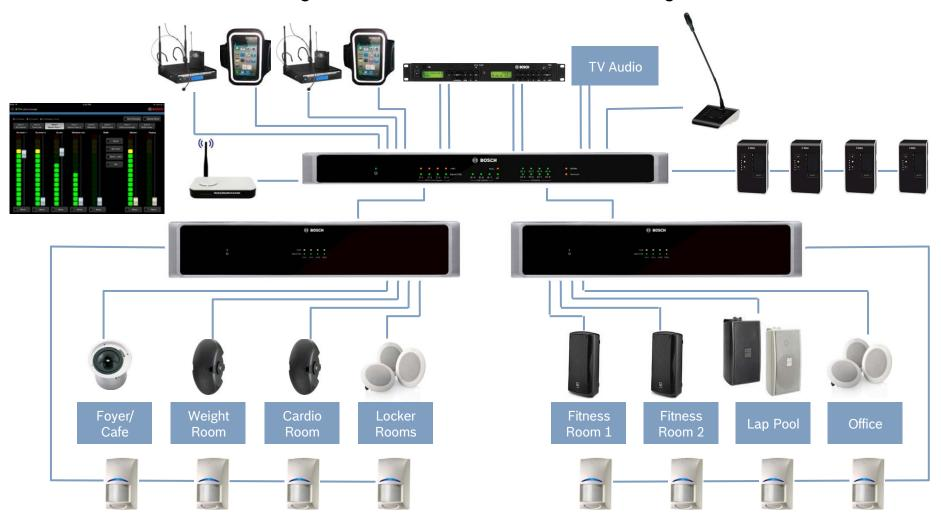


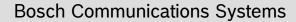
Restaurant with a Jazz Trio and BGM





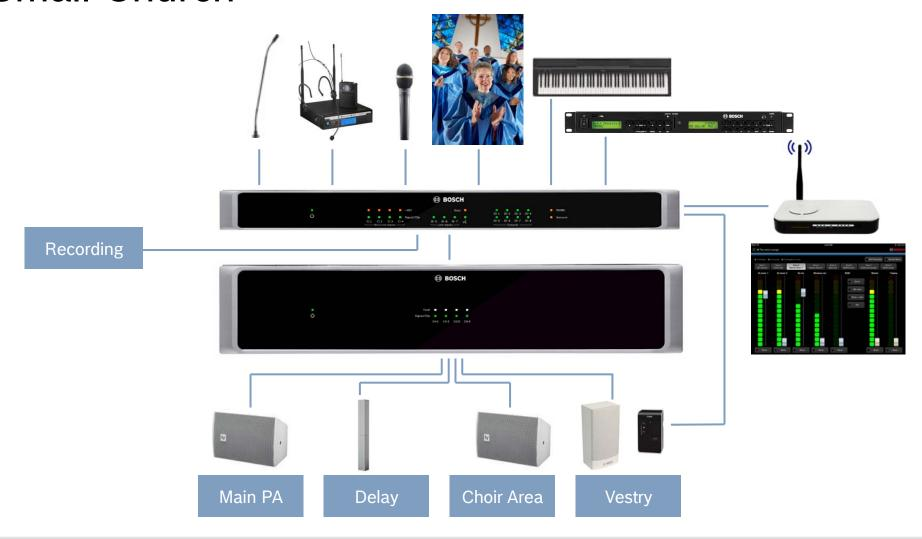
Fitness Centre/Gym/Recreational Facility





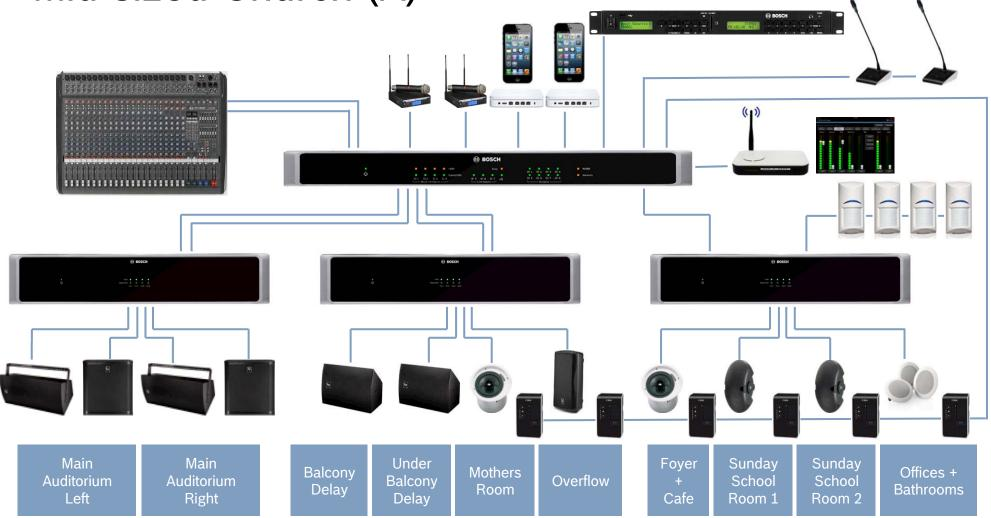


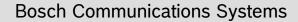
Small Church





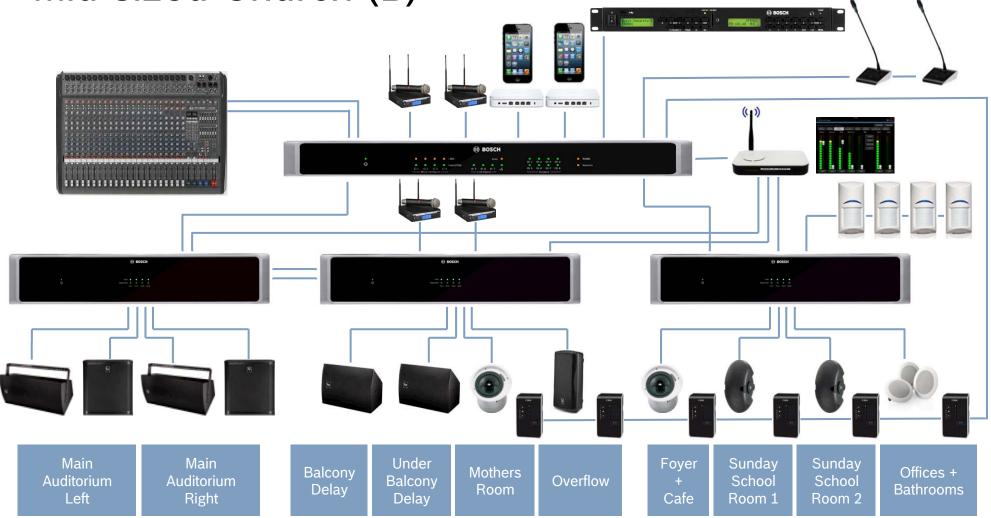
Mid-sized Church (A)

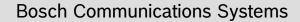




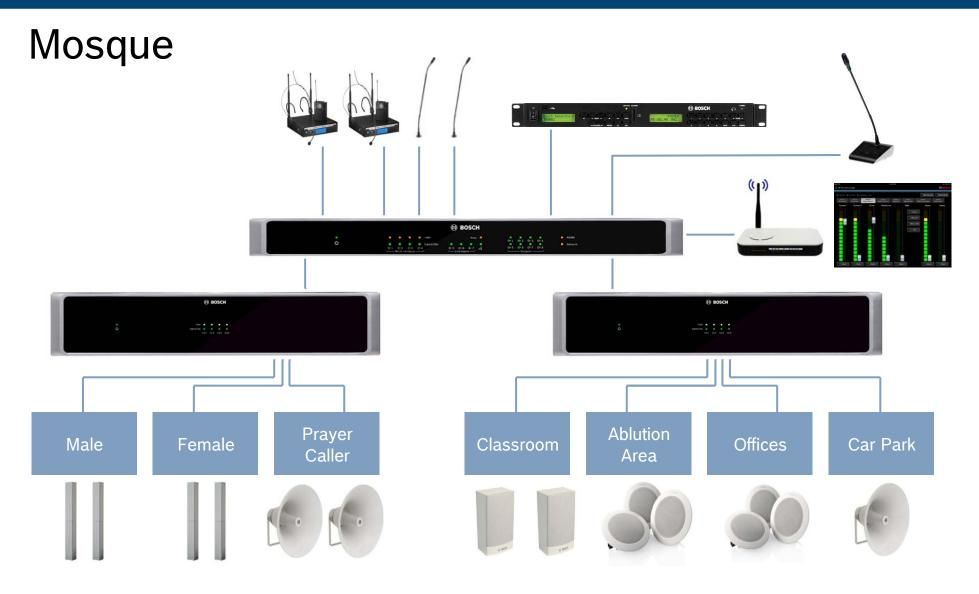


Mid-sized Church (B)





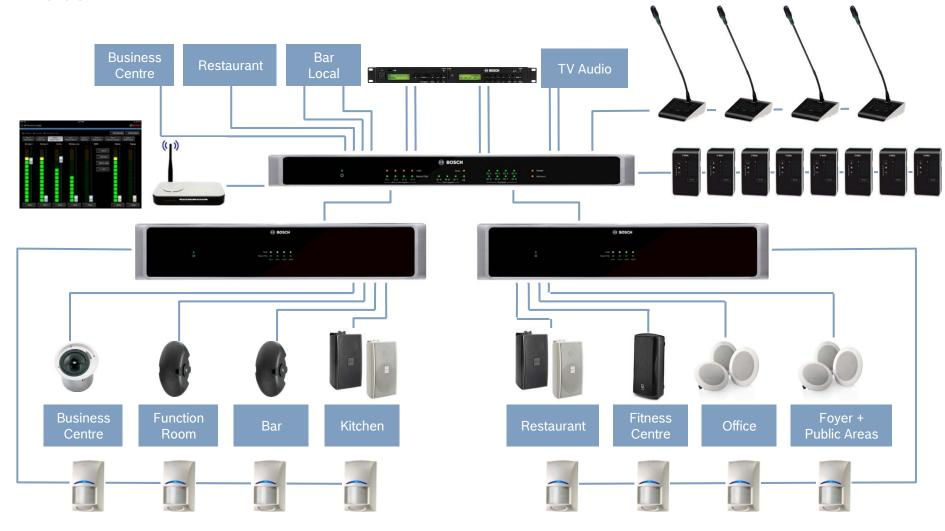






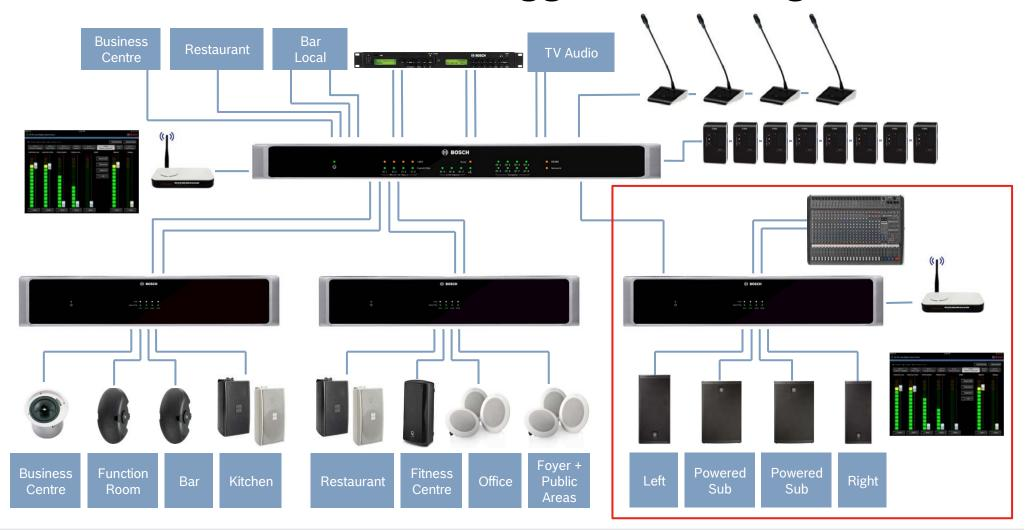



Hotel





Live Music Bar inside a bigger venue (e.g. hotel)

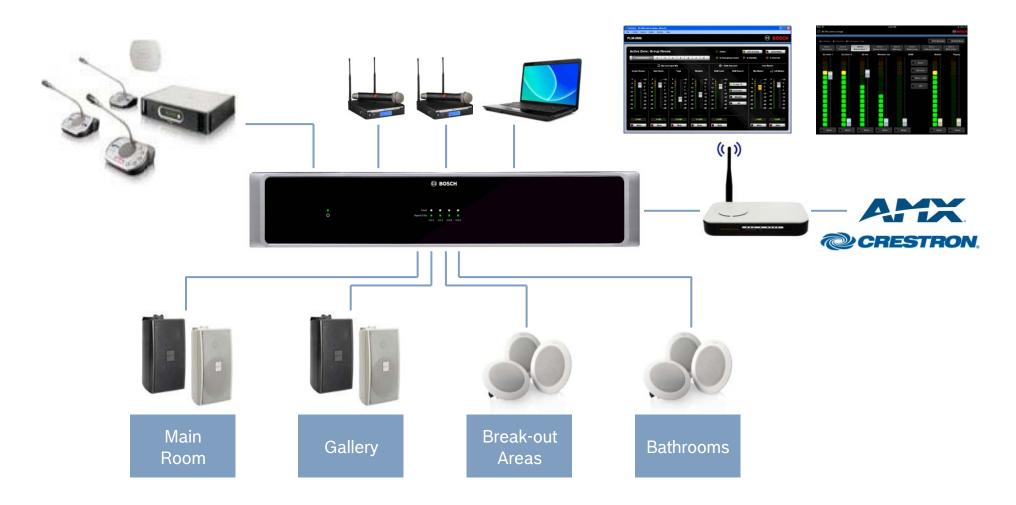








Conference/ Government





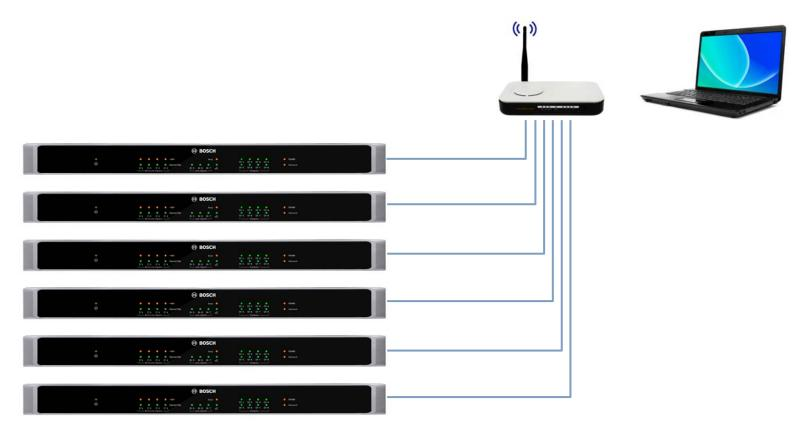
Single system Simultaneous controls

- → 16 Wall Control Panels can be daisy chained over 500 m of UTP cabling
- → Wall Control Panels with same ID can be used for multiple controls in one zone
- → 5 PC GUIs can be used simultaneously
- 8 iOS GUIs can be used simultaneously



Multiple systems, single control

→ For large venues where multiple PLENA matrix Systems are used, the DSP Matrix Mixers/Processors can be controlled by one PC





PLENA matrix – Summary

Summary

- → Ideal for any small-medium, up to 8-zone installation
- → High-performance sound at an affordable price
- → Ideal for quality EV, Dynacord and Bosch speakers
- → Full-featured 8x8 DSP Matrix Mixer/Processor
- → Choice of 125 or 220 W 4-channel DSP Power Amps
- → 8-Zone Call Station and Wall Panel Controllers
- → Powerful yet easy to use PC GUI for installers/integrators
- → iOS App for iPad and iPhone for wireless zone control
- → Amp Link and CAT5 connections for all components to dramatically reduce cable runs and installation time
- Auto Standby Mode to half running costs and double product lifetime
- Powerful control, great system flexibility, amazing performance and great value for money









PLENA matrix – Contact Information

Contacts and more information:

- → PLENA matrix inquiries
- → For system configuration advice
- → Setting up a Bosch account

CONTACT:

Bosch Communications Systems

Phone: +61 (2) 9683 4752

Email: plena.matrix@au.bosch.com

www.boschcommunications.com.au/plenamatrix



