NJW0281G (NPN) **NJW0302G (PNP)**

Complementary NPN-PNP Power Bipolar Transistors

These complementary devices are lower power versions of the popular NJW3281G and NJW1302G audio output transistors. With superior gain linearity and safe operating area performance, these transistors are ideal for high fidelity audio amplifier output stages and other linear applications.

Features

- Exceptional Safe Operating Area
- NPN/PNP Gain Matching within 10% from 50 mA to 3 A
- Excellent Gain Linearity
- High BVCEO
- High Frequency
- These Devices are Pb-Free and are RoHS Compliant

- Reliable Performance at Higher Powers
- Symmetrical Characteristics in Complementary Configurations
- Accurate Reproduction of Input Signal
- Greater Dynamic Range
- High Amplifier Bandwidth

Applications

- High-End Consumer Audio Products
 - Home Amplifiers
 - Home Receivers
- Professional Audio Amplifiers
 - Theater and Stadium Sound Systems
 - Public Address Systems (PAs)

MAXIMUM RATINGS

Rating	Symbol	Value	Unit
Collector-Emitter Voltage	V _{CEO}	250	Vdc
Collector-Base Voltage	V _{CBO}	250	Vdc
Emitter-Base Voltage	V _{EBO}	5.0	Vdc
Collector-Emitter Voltage - 1.5 V	V _{CEX}	250	Vdc
Collector Current - Continuous	I _C	15	Adc
Collector Current - Peak (Note 1)	I _{CM}	30	Adc
Base Current - Continuous	Ι _Β	1.5	Adc
Total Power Dissipation @ T _C = 25°C	P_{D}	150	Watts
Operating and Storage Junction Temperature Range	T _J , T _{stg}	- 65 to +150	°C

Stresses exceeding Maximum Ratings may damage the device. Maximum Ratings are stress ratings only. Functional operation above the Recommended Operating Conditions is not implied. Extended exposure to stresses above the Recommended Operating Conditions may affect device reliability.

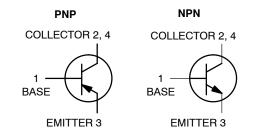
1. Pulse Test: Pulse Width = 5.0 ms, Duty Cycle < 10%.

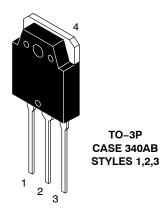


ON Semiconductor®


http://onsemi.com

15 AMPERES **COMPLEMENTARY SILICON POWER TRANSISTORS 250 VOLTS, 150 WATTS**





TO-3P



MARKING

= 0281 or 0302 XXXX G = Pb-Free Package = Assembly Location = Year WW = Work Week

ORDERING INFORMATION

Device	Package	Shipping
NJW0281G	TO-3P (Pb-Free)	30 Units/Rail
NJW0302G	TO-3P (Pb-Free)	30 Units/Rail

NJW0281G (NPN) NJW0302G (PNP)

THERMAL CHARACTERISTICS

Characteristic	Symbol	Value	Unit
Thermal Resistance, Junction-to-Case		0.83	°C/W

ELECTRICAL CHARACTERISTICS (T_C = 25°C unless otherwise noted)

Characteristic	Symbol	Min	Max	Unit
OFF CHARACTERISTICS				
Collector–Emitter Sustaining Voltage (I _C = 30 mA, I _B = 0)	V _{CEO(sus)}	250	-	V
Collector Cutoff Current (V _{CB} = 250 V, I _E = 0)	Ісво	_	10	μΑ
Emitter Cutoff Current (V _{EB} = 5.0 V, I _C = 0)	I _{EBO}	-	5.0	μΑ
ON CHARACTERISTICS			•	
DC Current Gain	h _{FE}	75 75 75	150 150 150	-
Collector–Emitter Saturation Voltage (I _C = 5.0 A, I _B = 0.5 A)	V _{CE(sat)}	-	1.0	V
Base-Emitter On Voltage (I _C = 5.0 A, V _{CE} = 5.0 V)	V _{BE(on)}	_	1.2	V
DYNAMIC CHARACTERISTICS				
Current-Gain - Bandwidth Product (I _C = 1.0 A, V _{CE} = 5.0 V, f _{test} = 1.0 MHz)	f _T	30	-	MHz
Output Capacitance (V _{CB} = 10 V, I _E = 0, f _{test} = 1.0 MHz)	C _{ob}	-	400	pF

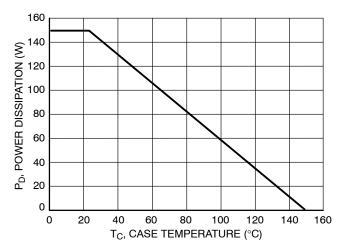


Figure 1. Power Derating

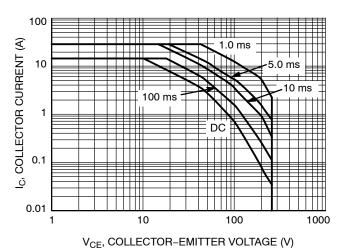


Figure 2. Safe Operating Area

NJW0281G (NPN) NJW0302G (PNP)

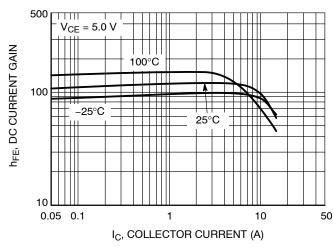


Figure 3. NJW0281G DC Current Gain

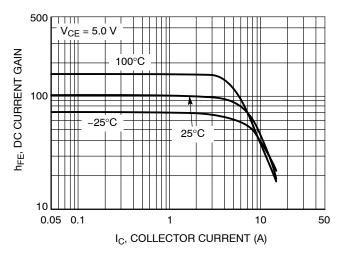


Figure 4. NJW0302G DC Current Gain

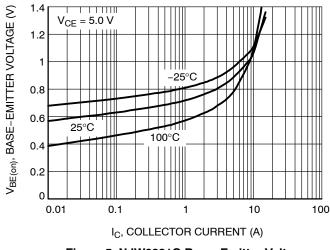


Figure 5. NJW0281G Base-Emitter Voltage

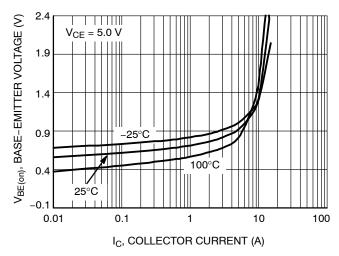


Figure 6. NJW0302G Base-Emitter Voltage

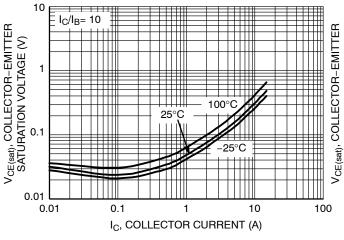


Figure 7. NJW0281G Saturation Voltage

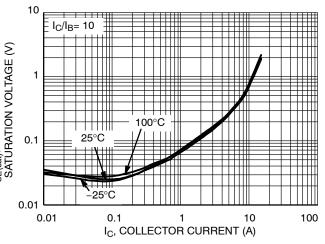


Figure 8. NJW0302G Saturation Voltage

NJW0281G (NPN) NJW0302G (PNP)

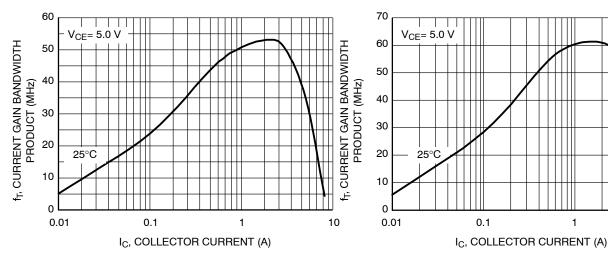
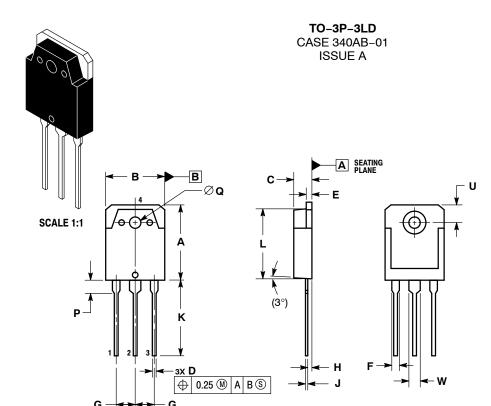


Figure 9. NJW0281G Current Gain Bandwidth Product

Figure 10. NJW0302G Current Gain Bandwidth Product

10


DATE 30 OCT 2007



- IOIES:
 1. DIMENSIONING AND TOLERANCING PER ASME Y14.5M, 1994.
 2. CONTROLLING DIMENSION: MILLIMETERS
 3. DIMENSION & APPLIES TO PLATED TERMINAL AND IS MEASURED BETWEEN 0.15 AND 0.30mm FROM THE TERMINAL TIP.
- DIMENSION A AND B DO NOT INCLUDE MOLD FLASH, PROTRUSIONS, OR GATE BURRS.

	MILLIMETERS		
DIM	MIN	NOM	MAX
Α	19.70	19.90	20.10
В	15.40	15.60	15.80
С	4.60	4.80	5.00
D	0.80	1.00	1.20
Е	1.45	1.50	1.65
F	1.80	2.00	2.20
G	5.45 BSC		
Н	1.20	1.40	1.60
J	0.55	0.60	0.75
K	19.80	20.00	20.20
L	18.50	18.70	18.90
Р	3.30	3.50	3.70
Q	3.10	3.20	3.50
C	5.00 REF		
A	2 80	3 00	3 20

GENERIC MARKING DIAGRAM*



XXXXX = Specific Device Code = Pb-Free Package G = Assembly Location Α = Year

WW = Work Week

*This information is generic. Please refer to device data sheet for actual part marking. Pb-Free indicator, "G", may or not be present.

PIN 1. BASE 2. COLLECTOR EMITTER COLLECTOR

STYLE 1:

STYLE 2: ANODE CATHODE 2.

STYLE 3: PIN 1. GATE 2. DRAIN

ANODE SOURCE CATHODE DRAIN

Υ

DOCUMENT NUMBER:	98AON25095D	Electronic versions are uncontrolled except when accessed directly from the Document Repository Printed versions are uncontrolled except when stamped "CONTROLLED COPY" in red.		
DESCRIPTION:	TO-3P-3LD		PAGE 1 OF 1	

ON Semiconductor and (III) are trademarks of Semiconductor Components Industries, LLC dba ON Semiconductor or its subsidiaries in the United States and/or other countries. ON Semiconductor reserves the right to make changes without further notice to any products herein. ON Semiconductor makes no warranty, representation or guarantee regarding the suitability of its products for any particular purpose, nor does ON Semiconductor assume any liability arising out of the application or use of any product or circuit, and specifically disclaims any and all liability, including without limitation special, consequential or incidental damages. ON Semiconductor does not convey any license under its patent rights nor the rights of others.

onsemi, ONSEMI, and other names, marks, and brands are registered and/or common law trademarks of Semiconductor Components Industries, LLC dba "onsemi" or its affiliates and/or subsidiaries in the United States and/or other countries. onsemi owns the rights to a number of patents, trademarks, copyrights, trade secrets, and other intellectual property. A listing of onsemi's product/patent coverage may be accessed at www.onsemi.com/site/pdf/Patent-Marking.pdf. Onsemi reserves the right to make changes at any time to any products or information herein, without notice. The information herein is provided "as-is" and onsemi makes no warranty, representation or guarantee regarding the accuracy of the information, product features, availability, functionality, or suitability of its products for any particular purpose, nor does onsemi assume any liability arising out of the application or use of any product or circuit, and specifically disclaims any and all liability, including without limitation special, consequential or incidental damages. Buyer is responsible for its products and applications using onsemi products, including compliance with all laws, regulations and safety requirements or standards, regardless of any support or applications provided by onsemi. "Typical" parameters which may be provided in onsemi data sheets and/or specifications can and do vary in different applications and actual performance may vary over time. All operating parameters, including "Typicals" must be validated for each customer application by customer's technical experts. onsemi does not convey any license under any of its intellectual property rights nor the rights of others. onsemi products are not designed, intended, or authorized for use as a critical component in life support systems or any EDA class 3 medical devices or medical devices with a same or similar classification in a foreign jurisdiction or any devices intended for implantation in the human body. Should Buyer pu

PUBLICATION ORDERING INFORMATION

LITERATURE FULFILLMENT: Email Requests to: orderlit@onsemi.com

onsemi Website: www.onsemi.com

TECHNICAL SUPPORT North American Technical Support: Voice Mail: 1 800-282-9855 Toll Free USA/Canada Phone: 011 421 33 790 2910

Europe, Middle East and Africa Technical Support:

Phone: 00421 33 790 2910

For additional information, please contact your local Sales Representative

Mouser Electronics

Authorized Distributor

Click to View Pricing, Inventory, Delivery & Lifecycle Information:

onsemi:

NJW0281G NJW0302G