7110XC

Explosion-Proof Driver



COMMERICAL

General Product Description

Model 7110XC is an explosion-proof drivers for use in potentially hazardous areas. A variety of horn attachments can be made to suit installation requirements.

A specially designed integral sintered bronze acoustic screen and heavy diecast aluminum cast meet the UL standards for explosion-proof classification (see Table 1).

The 7110XC is designed to meet and surpass UL standards for use in hazardous areas classified as Class I- Groups B, C and D.

The driver is ideal for use in such locations as gasoline storage and loading facilities, coal pulverizing plants, grain mills, paint shops, and other areas with potentially volatile atmospheres containing alcohol, acetone, natural gas, and other explosive gases such as a hydrogen/air mix.

For optimum flexibility, the 7110XC is supplied without a linematching transformer. If one is required, the University Model 5030 is recommended.

Architects' and Engineers' Specifications

The explosion-proof driver shall be Model 7110XC and approved by Underwriter's Laboratory for use in hazardous areas specifically designated as Class I Groups B, C, and D.

The loudspeaker shall exhibit essentially flat power response from 500 to 4,000 Hz with a smoothly rolled-off response beyond. The sensitivity, when mounted on a Cobreflex III horn, will be 100 dB (1 W/ 1 m) with a 500-to-5,000Hz pink noise applied. The case shall be heavy cast aluminum with dimensions not exceeding 20.0 cm (7.87 in.) in diameter, and 18.7 cm (7.37 in.) in length.

The rear case shall be removable to facilitate wiring by incorporation of six 3/8-inch diameter bolts, and provisions made for connection of standard 1/2-inch pipe conduit.



The driver voice coil impedance shall be eight ohms. The internal driver will employ a linen-based, molded phenolic diaphragm, 1½-inch diameter voice coil and "rim-centered" ferrite magnet structure. Replacement part 353 voice coil and diaphragm assembly shall be available.

The coupling diameter shall be standard 1 $^{3}/_{8}$ -18-inch threads for screw-in attachment to horn. Weight of unit shall not exceed 5.4 kg (12.0 lb). Finish shall be baked-on acrylic gun metal gray. Model 7110XC is specified.

...... 1.1 Tesla

Specifications: -Frequency Response: 500 Hz - 4,000 Hz ±5 dB (see Figure 2) Power Handling, 8 Hours, 6-dB Crest Factor: Impedance, 7110XC Nominal: 8 ohms 7110XC Minimum: 6.5 ohms (Cobreflex III horn) Sound Pressure Level at 1 Meter, 1 Watt Input Averaged, Pink Noise Band-Limited from 500 to 5,000 Hz:100 Hz Voice Coil Diameter: Magnet Weight: 0.28 kg (0.63 lb) Magnet Material: Strontium ferrite

Construction.
Integral sintered bronze acoustic screen and heavy diecast aluminum case. Acrylic gun metal gray finish
Mechanical Construction of Driver:
1 3/8"-18 x $1\!\!/_2$ "- long thread allows the 7110XC to be mounted on any University Sound horn
Dimensions,
Diameter:
Length: 18.7 cm (7.4 in.)
Net Weight:
5.4 kg (12.0 lb)
Shipping Weight:

...... 5.6 kg (12.8 lb)

Cobreflex IIB Cobreflex III

Recommended Horns:

Flux Density:

Construction:



Installation

Installation of explosion-proof speakers must conform with governing electrical equipment hazardous locations and provisions of the National Electrical Code. NO ALTERATIONS CAN BE MADE TO THESE DRIVER LINITS!

No holes can be made, or holding devices screwed into the case to possibly weaken or otherwise endanger the structure after installation.

All main bolts on the driver case housing must be tightened. Wiring may be run in threaded rigid, or approved standard electrical flexible conduit and engage five full threads. Explosion-proof conduit boxes, junctions, and fittings are approved type and usually contain screw-in covers. Unions, elbows, and bends are also of special design.

Electrical Connections

Access to the driver unit for electrical connections or installation of the Model 5030 transformer is made by removal of the six bolts holding the case halves together. In the event of a short run of conduit line, up to 100 feet, the 8-ohm voice coil of the driver may be connected directly to the line. Use of the 8-ohm tap on the amplifier, a high-impedance or constant line voltage distribution system is recommended. The Model 5030 (70V/25V) matching transformer (optional) is coded for easy connection.

Reassembly Procedure

Tighten the six case bolts using torque of 25ft-lbs. Check between the case halves with a 0.0015-inch feeler gauge enters more than 1/8-in. at any point, tighten bolts to 35-ft-lbs. Recheck with feeler gauge.

Class I Environmental characteristics as follows:

Group B: Hydrogen-air.

Group C: Atmosphere containing ethyl-ether, ethylene cyclopropane.

Group D: Atmosphere containing gasoline, petroleum, naphtha, alcohol, acetone, lacquer solvent and natural gas, benzine,

butane, propane, benzol.

TABLE 1
Underwriter's Laboratories Approved
Explosion-Proof Classifications

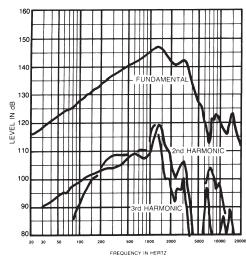


Figure 1.
Distortion Response - Plane Wave Tube (1 inch)
(6-watt input)

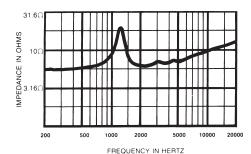


Figure 3. Impedance Response - Plane Wave Tube (1 inch)

America:

USA: Telex Communications Inc. 12000 Portland Ave South, Burnsville, MN 55337, USA, Phone: 952-884-4051, Fax: 952-884-0043
Western Canada: PAG Canada. 28 Hawkesbury Crescent, Winnipeg, MB R9R-1Y6, Canada, Phone: 888-850-8811, Fax: 204-489-7614
Eastern Canada: PAG Canada. 728 Egilinton Ave. East, Toronto, ON MAG 247, Canada, Phone: 800-881-164-631-4975, Fax: 416-431-4588
Québec: Acoustik GE Inc. 5715 Kincourt, Montréal, PQ H4W 1Y7, Canada, Phone: 866-369-2864, 514-369-2864, Fax: 514-487-9525
Mexico: Telex Communications de Mexico. Parque Chaputlepec 66-201, Naucalpan, Edo. Mex. 53390, Mexico, Phone: +52 555 358-5434, Fax: +52 555
388-5588

Latin America: Telex Communications Inc. 12000 Portland Ave South, Burnsville, MN 55337, USA, Phone: 952-887-7491, Fax: 952-887-9212

Germany; Telex EVI Audio GmbH. Hirschberger Ring 45, D 94315, Straubing, Germany, Phone: +49 9421-706 0, Fax: +49 9421-706 265

France: EVI Audio France S.A. Parc de Courcerin, Allée Lech Walesa, F 77185 Lognes, France, Phone: +33 1-6480-0090, Fax: +33 1-6006-5103

UK: Telex Communications Ltd. 4, The Willows Centre, Willow Lane, Mitcham, Surrey CR4 4NX, UK, Phone: +44 208 646 7114, Fax: +44 208 640 7583

Africa & Middle-East: Telex EVI Audio GmbH. Hirschberger Ring 45, D 94315, Straubing, Germany, Phone: +49 9421-706 0, Fax: +49 9421-706 265

Asia & Pacific Rim:

Japan: EVI Audio Japan Ltd. 5-3-8 Funabashi, Setagaya-Ku, Tokyo, Japan 156-0055, Phone: +81 3-5316-5020, Fax: +81 3-5316-5031

Australia: EVI Audio (Aust) Pty Ltd. Slough Business Estate, Unit 23, Silverwater, N.S.W. 2128, Australia, Phone: +61 2-9648-3455, Fax: +61 2-9648-

China: EVI Audio (HK) Ltd. Unit E & F, 21F, Luk Hop Industrial Bldg., 8 Luk Hop St., San PO Kong, Kowloon, Phone: +852 2351-3628, Fax: +852 2351-

China: EVI AUGO (HK) Ltd. Unit E & F, Z1F, LUK HOP INDUSTRIA BIOG., 8 LUK HOP St., San PU KONG, KO
© Telex Communications, Inc. 12/2003
Part Number 38109-853 Rev B

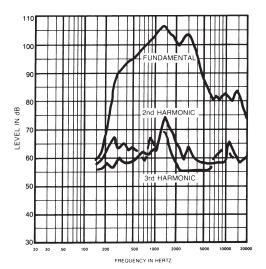


Figure 2.
Distortion Response - Cobreflex III Horn
(1 watt/1 meter)

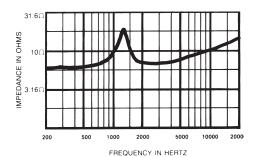


Figure 4.
Impedance Response - Cobreflex III Horn



U.S.A. and Canada only.

For customer orders, contact the Customer Service department at 800/392-3497 Fax: 800/955-6831

For warranty repair or service information, contact the Service Repair department at 800/685-2606

For technical assistance, contact Technical Support at 866/78AUDIO

Please refer to the Engineering Data Sheet for warranty information.

Specifications subject to change without notice.