# **EVX-180B**

# 18 Inch Low-Frequency Reproducer



### **General Product Description**

The EVX-180B low-frequency transducer is designed for professional sound reinforcement or studio monitoring applications that require maximum output with low distortion.

The EVX-180B woofer provides unprecedented power capacity, linearity and excursion, made possible by the HeatWick® total-thermal-engineering design. The proprietary HeatWick design actually "wicks" heat away from the voice coil, significantly increasing power handling and long-term reliability. A special frame extension and elongated pole piece provide a metal surface with close proximity to the entire length of the voice coil, providing a major heat-transfer path. Also, the 100-mm (4-in.) diameter voice coil is longer than conventional medium efficiency woofers to give additional power handling and virtually eliminate dynamic-range power compression.

Additionally, a Flux Demodulation Device (FDD $^{TM}$ ) reduces distortion in the critical mid-band by providing a "short circuit" effect to prevent amplifier-signal modulation of the static magnetic field.

A ribbed, Kevlar® fiber composite cone with an extremely high stiffness-to-weight ratio and exceptional strength gives the EVX-180B increased resistance to cone collapse and deformation, without sacrificing efficiency.

# **Architects' and Engineers' Specifications**

The low-frequency transducer shall have a nominal diameter of 460 mm (18 in.), overall depth not greater than 198 mm (7.92 in.), and weigh no more than 11 kg (25 lb). The frame shall be made of die-cast aluminum to resist deformation. The magnetic assembly shall have an extended pole piece to reduce inductive variances with excursion, and provide a symmetrical magnetic field at the voice-coil gap. Two aluminum rings shall encircle the pole piece above and below the magnetic gap, and shall have internal diameters concentric with the internal diameter of the steel top plate. The upper ring shall be part of the loudspeaker frame. Both rings act to reduce flux modulation and provide a heat transfer path from the outer diameter of the voice coil.

The voice coil shall be 100 mm (4 in.) in diameter and 20 mm (0.8 in.) in winding length, and shall be made of edge-wound aluminum ribbon. When centered in the magnetic gap, the voice coil shall produce a force of not less than 21.9 newtons (tesla-ampere-meters) with a dc current of 1 ampere. Performance specifications of a typical production unit shall be as follows: measured sensitivity (SPL at 1 m (3.3 ft) with 1-watt input, 100 to 800 Hz pink noise) shall be at least 96 dB. The half-space reference efficiency shall be at least 3.0%. The usable frequency response shall be 20 Hz to 2,000 Hz, and the nominal impedance shall be 8 ohms. The rated power for the loudspeaker shall be 1,000 watts continuous power.

The low-frequency transducer shall be the Electro- Voice® EVX-180B.

#### **Directional Characteristics**

The directional characteristics of the EVX-180B in the TL3512 256-liter (9-ft³) vented enclosure were measured by running a set of polar responses in EV's large anechoic chamber. The test signal was octave-band-limited pseudo-random pink noise centered at the ISO standard frequencies.



The curves show horizontal (side-to-side) dispersion when the enclosure's long axis is vertical. The vertical (up-and-down) polar responses deviate only slightly from the horizontal responses due to box geometry. Typical data is provided in Figures 1 and 2, which indicate 6-dB-down beamwidth versus frequency and directivity factor, respectively, for an EVX-180B in the TL3512 enclosure.

#### **Electrical Connections**

The EVX-180B is fitted with a pair of chrome-plated, frame-mounted connectors with color-coded ends. Electrical connection is made by pushing down, inserting wire completely through the rectangular slot and releasing pressure. One conductor of #9 AWG stranded, #8 AWG solid, a pair of twisted #15 AWG stranded or a pair of #14 AWG solid conductors will fit. A positive electrical signal applied to the red (+) terminal will displace the cone away from the magnet, thus producing a positive acoustic pressure.

#### **Recommended Enclosures**

The most extended bass, lowest distortion and best control is usually realized in properly designed vented enclosures. In such designs, the vent, or port, actually provides the lowest octave of output. The vent is driven to full acoustic output by a relatively small motion of the speaker cone itself, acting through the air contained within the enclosure. The excursion of the EVX-180B at these frequencies is much reduced compared to sealed or open-back enclosures, directly reducing harmonic distortion and the possibility of speaker "bottoming." The maximum output is limited by either: (1) the long-term thermal power-handling capacity or (2) the speaker's maximum cone-excursion capability, whichever occurs first.-excursion capability, whichever occurs first.

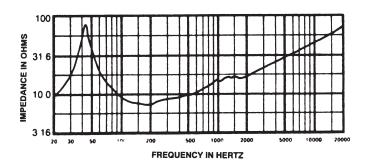


Figure 1. Beamwidth vs. Frequency



Specifications: ————	
Power Handling: 100	00 watts continuous
Per AES2-1984/ANSI S4.26-1984,	
50-500 Hz:	600 watts
Sensitivity (SPL at 1 W/1 m), 100-800-Hz average: .	98 dB
Impedance Response:	
Minimum (Zmin):	7 ohms
Nominal:	
Distortion Response (on axis in standard baffle, 10 power):	% rated input
Second Harmonic:	
100 Hz:	45 dB (0.6%)
1,000 Hz:	41 dB (0.9%)
Third Harmonic:	
100 Hz:	, ,
1,000 Hz:	
Beamwidth (angle included by 6-dB-down points o	n polar
responses for octave bands of pink noise):	000
500 Hz:	
2,000 Hz:	
Physical Constants,	+5
Effective Piston Diameter:	406.0 mm (16.0 in.)
Moving Mass (M <sub>Mo</sub> ):	
Voice-Coil Winding Depth:	
Voice-Coil Diameter:	63.5 mm (2.5 in.)
Voice-Coil Winding Length:	
Top Plate Thickness at Voice Coil:	, ,
BL Factor:	22.5 tesla meter
Thiele-Small Parameters (broken in),	00.11-
f <sub>s</sub> :	
$\hat{V}_{AS}$	
O <sub>MS</sub> :	
$Q_{TS}$ :	
R <sub>F</sub> :	
$\eta_0^{\stackrel{ ext{ iny E}}{\cdot}}$	3.4%
S <sub>D</sub> :	. 0.122 m <sup>2</sup> (189 in. <sup>2</sup> )
M <sub>MD</sub> :	0.127 kg (0.280 lb)

P <sub>E(max)</sub> :		. 600 wa	atts
	6.4 mr		
X <sub>lim</sub> <sup>2</sup> :	25 mr	n (0.98	in.)

## **Connector Type:**

Push Terminals for bare wires.

#### Polarity:

A positive voltage applies to the positive (red) terminal produces a positive pressure at the front of the cone.

#### Additional Descriptive Information,

Magnet Weight:	3.2 kg (7.0 lb)
Magnet Material:	Barium ferrite
Frame:	Cast aluminum
Frame Finish:	Textured black epoxy
Plating of Steel Parts:	E-coat
Voice-Coil Material:	Aluminum
Voice-Coil Insulation:	Polyimide 220°C rating
Voice-Coil Form:	Polyimide
Back Cover:	. Black, advanced synthetic elastomer
Net Weight:	11.3 kg (25 lb)

# **Optional Accessories:**

SMH-1 mounting hardware kit

- 1.  $X_{\text{max}}$  is the one-way peak excursion which produces 10% THD of the current waveform when driven at f.
- 2. Displacement limit is the one-way peak excursion which, when exceeded, will cause physical damage to the drive mechanism.

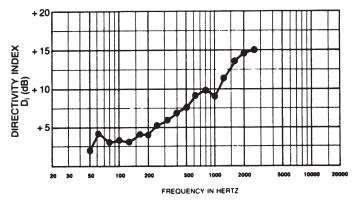
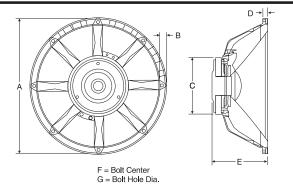


Figure 2. Directivity Index vs. Frequency

Dimensions: (in)		
A	18.2	
В	0.782	
С	8.188	
D	0.50	
E	7.42	
F	17.38	
G	0.281 x 8	

...... 6.86 mechanical ohms



# **Dimensions**

USA 12000 Portland Ave South, Burnsville, MN 55337, Phone: 952-884-4051, FAX: 952-884-0043 Canada 705 Progress Avenue, Unit 46, Scarborough, Ontario, Canada, M1H2X1, Phone: 416-431-4975, 800-881-1685, FAX: 416-431-4588 Hirschberger Ring 45, D94315, Straubing, Germany, Phone: 49 9421-706 0, FAX: 49 9421-706 287 Germany France Parc de Courcerin, Alle Lech Walesa, Lognes, 77185 Marne La Vallee, France, Phone: 33/1-6480-0090, FAX: 33/1-6480-4538 Unit 23, Block C, Slough Business Park, Slough Avenue, Silverwater, N.S.W. 2128, Australia, Phone: 61/2-9648-3455, FAX: 61/2-9648-5585
Unit E & F, 21/F, Luk Hop Industrial Bldg., 8 Luk Hop St., San PO Kong, Kowloon, Hong Kong, Phone: 852-2351-3628, FAX: 852-2351-3329 Australia Hong Kong 5-3-8 Funabashi, Setagaya-ku, Tokyo, 156-0055 Japan, Phone: +81 (0) 3-5316-5020, FAX: +81 (0) 3-5316-5031 3015A Ubi Rd 1, 05-10, Kampong Ubi Industrial Estate, Singapore 408705, Phone: 65-746-8760, FAX: 65-746-1206 Av. Parque Chapultepec #66-201, Col. El. Parque Edo. Mex. 53390, Phone: (52) 5358-5434, FAX: (52) 5358-5588 Singapore Mexico 4, The Willows Centre, Willow Lane, Mitcham, Surrey CR4 4NX, UK, Phone: 44 181 640 9600, FAX: 44 181 646 7084 Africa, Mid-East 12000 Portland Ave South, Burnsville, MN 55337, Phone: 952-887-7424, FAX: 952-887-9212 12000 Portland Ave South, Burnsville, MN 55337, Phone: 952-887-7491, FAX: 952-887-9212

www.electrovoice.com • Telex Communications, Inc. • www.telex.com

For customer orders, contact the Customer Service department at 800/392-3497 Fax: 800/955-6831 For warranty repair or service information, contact the Service Repair department at 800/685-2606 For technical assistance, contact Technical Support at 866/78AUDIO Please refer to the Engineering Data Sheet for warranty information. Specifications subject to change without notice.

U.S.A. and Canada only