Drypower

RECHARGEABLE LITHIU

LITHIUM IRON PHOSPHATE LIFePO4 RANGE

50Ah



12LFP50P

Rechargeable Lithium Iron Phosphate Battery

SPECIFICATIONS	
Nominal Voltage	12.8V
Nominal Capacity @5hr Rate	50Ah
Watt-hour	640Wh
Dimensions	
Length Width Height	229 ± 2mm 138 ± 2mm 210 ± 3mm
Overall Height	216 ± 3mm
Weight	5.95kg
Internal Resistance (at 1KHz)	≤70mΩ
Charge @25°C	
Standard Charge Current Maximum Charge Current Max Charge Voltage	10A (0.2C) 50A (1C) 14.6V
Discharge @25°C	
Standard Discharge Current Max. Continuous Discharge Cut-off Voltage	10A (0.2C) 50A (1C) 10V
Cell Used	IFP23140160
Assembly	4S1P-Pris
Cycle Life (±0.5C, 25°C) 100% DoD 80% DoD 50% DoD	≥2000 cycles ≥3000 cycles ≥4000 cycles
Operating Temperature	
Charge Discharge Storage	0°C ~ +45°C –20°C ~ +60°C –20°C ~ +45°C
Operating Humidity Range	5% – 85%
Case Material	ABS
Termination	F8 (M6 Bolt)
Ingress Protection Rating	IP54
Series Connection	Up to 4S
Parallel Connection	No
Barcode	9319632530443



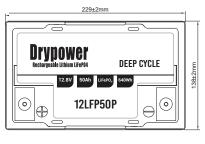
LiFePO₄



Upright orientation only - Drypower Rechargeable Lithium batteries with prismatic LiFePO4 cells inside should only be used and mounted in an upright position for the best service life.


DIMENSIONS



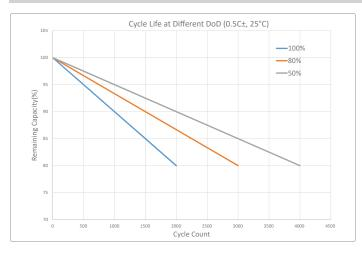


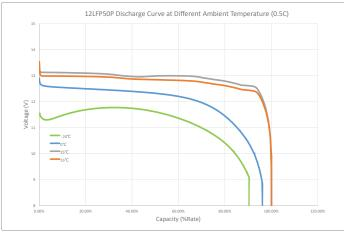
640Wh





CHARACTERISTICS CHARTS





FEATURES & BENEFITS



Long Service Life

Robust Enclosure

>2000 cycles @100% DoD (25°C) to 80% of original capacity - longer service life than SLA to reduce maintenance costs.



High Energy Density - More Power p/kg

Higher total system capacity and superior utilisation (full 100% DoD) to reduce overall system size and footprint.

Enclosed in IP5x (dust resistant) or IP6x (dust tight) case with closed loop terminals - suitable for harsh environments.

BMS

Liahtweiaht

Approx. 1/2 the weight (or less) of equivalent in SLA means lower logistics costs and minimal OH&S concerns.

Faster charge/discharge rates (C/2 LiFePO4 vs C/20 SLA)



KG



for higher power usage and less downtime when charging. Wide Operating Temperature Tolerance Suitable for use in a wider range of applications where ambient temperature is atypical: from -20°C up to +60°C.

Superior Charge & Discharge Efficiency

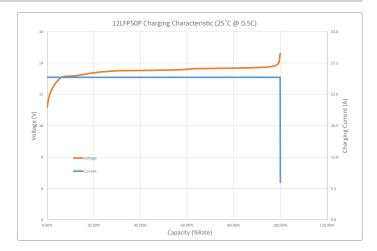
Stable Chemistry & Built-in Circuit Protection IEC & UN38.3 Safety Certified at cell level and integrated

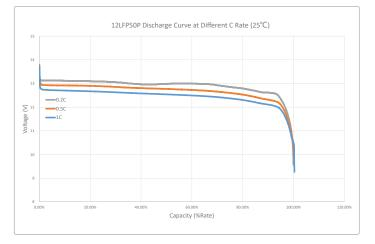
BMS protection to ensure safety and prevent damage.



Fully Recyclable Battery

An environmentally friendly battery option, with no lead or calcium that can leak into the enviroment.





BUILT-IN PROTECTION

All Drypower Rechargeable Lithium batteries adhere to strict safety guidelines by incorporating Battery Management Systems (BMS) that include protection components such as:

Thermistor

Protection Circuit Module (PCM)

- Integrated Circuit (IC)
- MOSFET
- Fuse
- The BMS in each Drypower battery helps to:
- 1. Maintain safety for users.
- 2. Prevent damage to equipment and property.
- 3. Eliminate concerns about use of the wrong type of charger.
- 4. Minimise the risk of overdischarge causing damage.
- 5. Provide short circuit and overcharge protection.

CAUTIONS

- Do NOT short circuit, crush or disassemble.
- Do NOT heat or incinerate.
- Do NOT immerse in any liquid.
- Do NOT allow the battery to become overdischarged. If possible, isolate the battery when not in use.
- Do NOT leave the battery in a discharged state. Always recharge after use with a Drypower approved LiFePO4 charger.
- Store at 50% capacity. Recharge every 3 months. The storage area should be clean, cool, dry and ventilated.
- Maximum 4 units in series. No parallel connection allowed.

Performance may vary depending on application. All specifications are correct at time of creation. All specifications and operation conditions contained in this datasheet are subject to change or improvement without prior notice to the user. This data is for evaluation purposes only. No guarantee is intended or implied by this data. For clarification and updated information, please contact us • Oct2020