



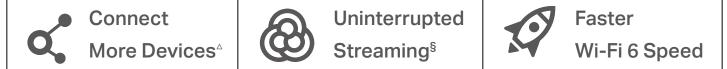
# **AX1500 Wi-Fi** Range Extender


Works With Any Wi-Fi Router<sup>‡</sup>











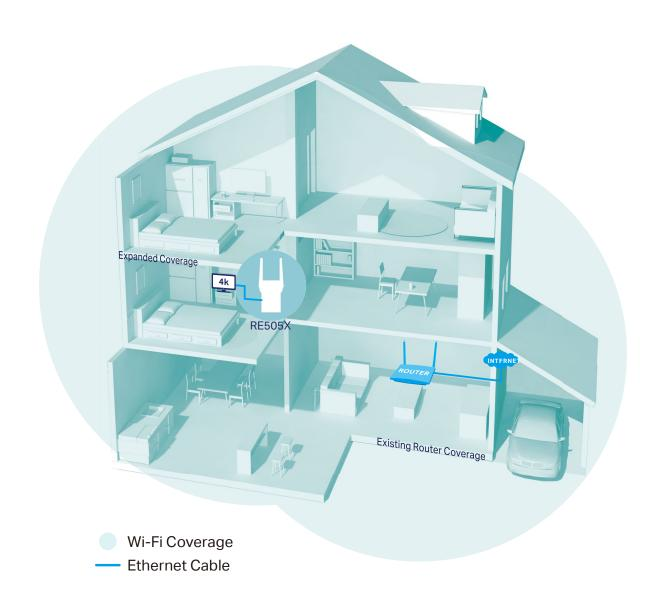




# Highlights

# Extend AX1500 Wi-Fi to Your Whole Home

Works with any Wi-Fi router to eliminate Wi-Fi dead zones, and blanket your home with stable, super-fast, seamless Wi-Fi via OneMesh™.





# Faster Wi-Fi 6 Speed

Turbocharge your devices with wireless speeds of up to 1.5 Gbps.



# Larger Capacity<sup>a</sup>

Wi-Fi 6 builds a more efficient network that increases the average throughput by 4 times and serves more devices.



## **Ultra-Low Latency**

Take advantage of ultra-low latency to enjoy smoother online experience.



# Save Clients' Battery Power\*

Target Wake Time schedules the connection time of battery-powered devices to reduce their power consumption.



## **Adaptive Path Selection**

Keep your network running at top-speed by automatically choosing the fastest connection path to the router.

# Î

#### **Access Point Mode**

Create a new Wi-Fi access point to enhance your wired network with Wi-Fi capability.



# **Easy Setup Within Minutes**

Easy setup and management via WPS button/Tether app/Web UI.

# Highlights



RE505X is more than a traditional range extender. It creates a Mesh network by connecting to a OneMesh™ router for seamless whole-home coverage.



#### Wi-Fi Dead-Zone Killer

Eliminate weak signal areas with Wi-Fi coverage for the whole house.



## **Smart Roaming**

Enjoy uninterrupted streaming, surfing, and more—even when moving around your home.



#### One Wi-Fi Name

Stay connected to the same network name in every room.



# Easy Setup and Unified Management

Push the WPS button to set up a Mesh network you can manage from the Tether app or web UI.



Check full list of OneMesh™ extenders and routers at https://www.tp-link.com/One-Mesh/compatibility

\*More compatible devices coming soon

# Wi-Fi 6 Range Extender





#### **Secure One-touch Connection(WPS)**

Instantly connect the extender to a router without inference configuration.

#### **Smart Signal Indicator**

See signal to find the best spot to extend Wi-Fi.

- Strong signal
- Weak signal

#### **Gigabit Ethernet Port**


Plug in to give wired device network access, particularly ideal for high bandwidth consuming devices.







# **Features**







# Ease of Use

- · Intuitive Web UI– Ensures quick and simple installation without hassle
- · Fast Encryption One-touch WPA wireless security encryption with the WPS button
- · Hassle-free Management with Tether App The network management is easy with the TP-Link Tether App, available on any Android or iOS device
- Online Upgrade Keeps you informed of the latest firmware and allows online updating on the web UI

# Speed

- Ultimate Wireless Speed Combined wireless speeds of up to 300 Mbps (over 2.4 GHz) and 1200 Mbps (over 5 GHz)<sup>†</sup>
- · Support Wi-Fi 6 Turbocharge your devices with wireless speeds of up to 1.5 Gbps
- Adaptive Path Selection Keep your network running at top-speed by automatically choosing the fastest connection path to the router

# Reliability

- Simultaneous Dual Band Separate Wi-Fi bands enable more devices to connect to your network without a drop in performance
- Reliable Connection Internal antennas for optimal Wi-Fi coverage and reliable wireless connections
- · Ultra-Low Latency Take advantage of ultra-low latency to enjoy smoother online experience

# Specifications

## Hardware


· Button: WPS Button, Reset Button

· Port: 1 Gigabit Ethernet Port

· Antenna: 2 External Antennas

· Power Consumption: 10W

• Dimensions (W × D × H): 2.9×1.8×4.9 in. (74.0×46×124.8 mm)



## Wireless

- · Wireless Standards: IEEE 802.11a/n/ac/ax 5 GHz, IEEE 802.11b/g/n 2.4 GHz
- · Frequency: 2.4 GHz and 5 GHz
- · Signal Rate: 300 Mbps at 2.4 GHz, 1200 Mbps at 5 GHz
- · Reception Sensitivity:

5 GHz:

11a 6Mbps:-93dBm, 11a 54Mbps:-75dBm

11ac HT20 MCS8:-70dBm, 11ac HT40 MCS9:-66dBm

11ac HT80 MCS9:-62dBm

2.4 GHz:

11g 6Mbps:-94dBm, 11g 54Mbps:-77dBm

11n HT20 MCS7:-75dBm, 11n HT40 MCS7:-72dBm

- · Wireless Function: Enable/Disable Wireless Radio, Wireless Statistics
- encryptions

## **Others**

 Certification RCM, RoHS

· System Requirements

Microsoft Windows 98SE, NT, 2000, XP, Vista™ or Windows 7, 8, 8.1, 10, MAC OS, NetWare, UNIX or Linux

Internet Explorer 11, Firefox 12.0, Chrome 20.0, Safari 4.0, or other Java-enabled browser

Package Contents

Wi-Fi Range Extender RE505X Quick Installation Guide

· Wireless Security: 64/128-bit WEP, WPA/WPA-PSK2



For more information, please visit

https://www.tp-link.com/home-networking/range-extender/re505x/

or scan the QR code left

Specifications are subject to change without notice. TP-Link is a registered trademark of TP-Link Technologies Co., Ltd. Other brands and product names are trademarks of their respective holders. Copyright ©2019 TP-Link Technologies Co., Ltd. All rights reserved. †Maximum wireless signal rates are the physical rates derived from IEEE Standard 802.11 specifications. Actual wireless coverage per ft² are not guaranteed and will vary as a result of network conditions, client limitations, and environmental factors, including building materials, obstacles, volume and density of traffic, and client location.

†The product may not be compatible with routers or gateways with firmware that has been altered, is based on open source programs, or is non-standard or outdated. §Smart Roaming is designed for devices that support the 802.11k/v standard.

<sup>a</sup>Up to 4x Capacity refers to 4x increase in median throughput under dense environment compared to 11ac wave 2 range extender.

\*Saving clients' battery power requires clients to also support the 802.11ax Wi-Fi standard. Actual power reduction may vary as a result of network conditions, client limitations, and environmental factors.